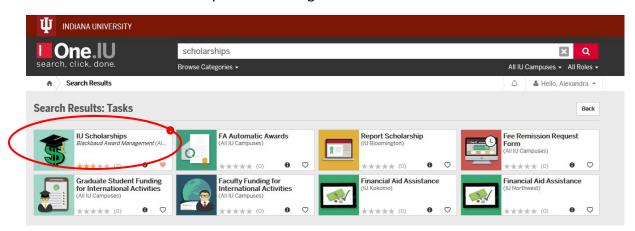
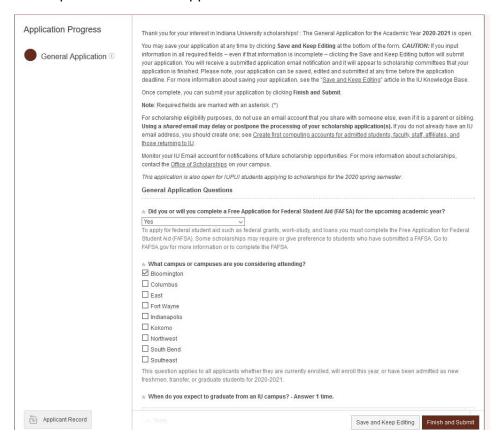
A Continuing and Graduate Student Guide to IU Scholarships

- 1. Log in to IU Scholarships by navigating to one.iu.edu.
- 2. Search for "Scholarships."
- 3. Click on the "IU Scholarships" task and log in.



- 4. Click on "Opportunities" in the header bar.
- 5. Complete IU's General Application found in the left hand column.



Please note that this is a very lengthy application that has the capacity to be extremely detailed but **you need only answer seven required questions**:

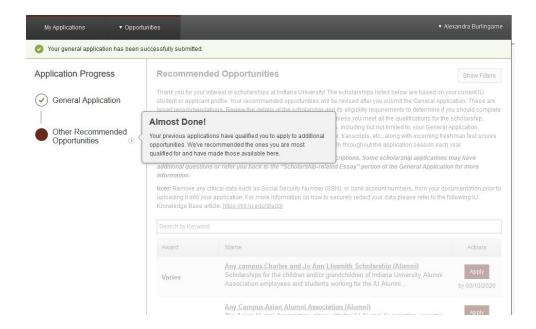
- 1. Did you or will you complete a Free Application for Federal Student Aid (FAFSA) for the upcoming academic year?
- 2. What campus or campuses are you considering attending?
- 3. When do you expect to graduate from an IU Campus?
- 4. What is your intended enrollment status for the upcoming academic year? (full-time, at least half-time, less than half-time)
- 5. Do you plan to work during the school year?
- 6. Required Scholarship Essay. If you do not feel you would like to disclose any of the information requested in the essay prompts, you do not need to. However, including information about financial hardships and/or future career goals may help the selections committees determine your eligibility for certain awards. If you don't wish to include an essay, simply type anything into this field (i.e. "N/A").
- 7. Are you ready to submit your general application? Select "Yes"

* Signature Statement: Please DO NOT enter your name until you are ready to submit your General Application. By submitting this scholarship application, I confirm that any essays or other requested materials for this application are my own original work. Any outside sources used in these submissions have been cited. I understand that information about my academic history and standing will be used in the process of evaluating my candidacy for scholarships and awards at the time applications are reviewed. I understand some awards may require additional application materials. approve the release of my scholarship application information, recommendation(s), academic records, application contents, and appropriate financial information, including that gleaned from my Free Application for Federal Student Aid (FAFSA), to the IU Foundation, IU scholarship program offices and to non-university organizations involved in recipient selection for the purpose of scholarship consideration. I hereby certify that all information I submit to Indiana University is true and correct. I understand that any misrepresentation of the facts may be cause for scholarship denial or cancellation. Please enter your full name in the box below. Do not complete the Signature Section until you are ready to submit your completed General Application. If you have not completed all required questions and you click "Save and Keep Editing," your application will be saved. If you have data in all required fields, however, your application will be submitted. Save and Keep Editing Finish and Submit

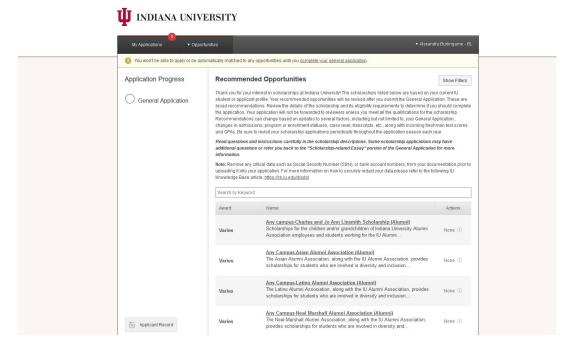
Then type your name into the Signature Statement at the bottom the page.

Click the red Finish and Submit button.

Once you've completed the General Application you will be able to apply for scholarships or fellowships recommended to you specifically. These are opportunities for which you are most qualified but may require further information, perhaps for you to answer additional questions or to upload a file.

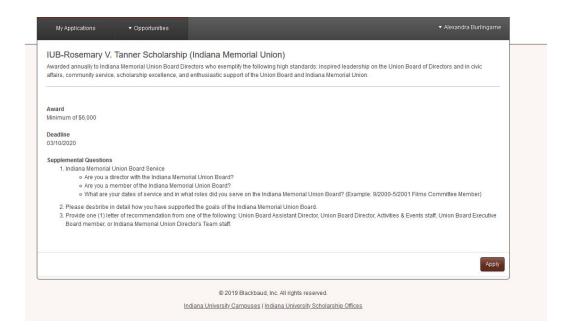


6. View your recommended opportunities - click on the "Opportunities" dropdown in the grey header bar and then select "Recommended."

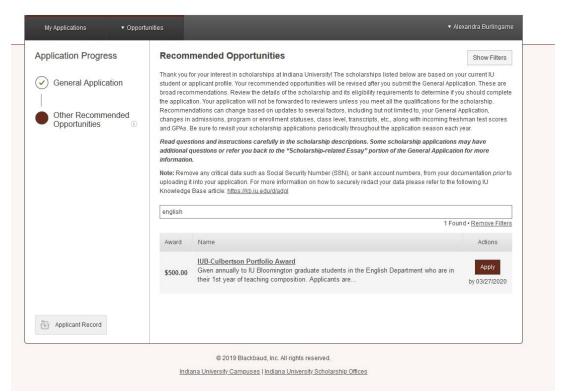


You will see a list of scholarships or fellowships for which you are eligible to apply.

7. Click the red "Apply" button to begin the process of applying for each of these opportunities individually. Each opportunity will likely have a unique set of questions or requirements to complete the application for that specific scholarship or fellowship.



You can also search for opportunities by typing keywords into the "Search by Keyword" box. This can be something as simple as "English" to find opportunities you qualify for in the English Department.



If you know part of a scholarship or fellowship name to which you'd like to apply, you can also type the name in this search bar to locate that specific opportunity. Please note that only opportunities for which you qualify will appear.

You can see an overview of opportunities you have applied to by clicking on "My Applications" in the grey header bar.



